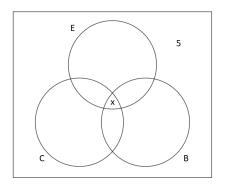
Venn diagrams with 3 sets - applications

- 50 people were asked what they had for breakfast this morning.
- 27 people had eggs
- 24 had cheese
- 14 had bacon
- 13 had bacon and eggs
- 7 had eggs and cheese
- 3 had bacon and cheese
- 5 had none of the three products.

- 50 people were asked what they had for breakfast this morning.
- 27 people had eggs
- 24 had cheese
- 14 had bacon
- 13 had bacon and eggs
- 7 had eggs and cheese
- 3 had bacon and cheese
- 5 had none of the three products.

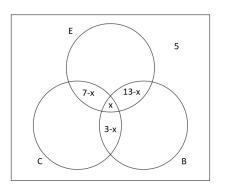
Find the number of people who had (i) all three products (ii) exactly one of the three for breakfast.

We start by putting 5 outside of the regions and x in the intersection of all 3.



Now we can put 13 - x, 7 - x and 3 - x in appropriate regions:

Now we can put 13 - x, 7 - x and 3 - x in appropriate regions:

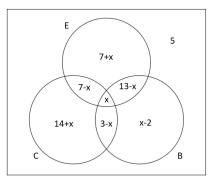


Now the number of those who ate eggs only is

$$27 - (13 - x) - x - (7 - x) = 7 + x.$$

Now the number of those who ate eggs only is 27 - (13 - x) - x - (7 - x) = 7 + x. Similarly for those who are cheese only we have 24 - (7 - x) - x - (3 - x) = 14 + x, and for bacon 14 - (13 - x) - x - (3 - x) = x - 2.

Now the number of those who ate eggs only is 27 - (13 - x) - x - (7 - x) = 7 + x. Similarly for those who are cheese only we have 24 - (7 - x) - x - (3 - x) = 14 + x, and for bacon 14 - (13 - x) - x - (3 - x) = x - 2. So we can represent this on the diagram:



We can now form an equation, since the total number of people surveyed was 50, we have:

$$50 = x + (7 - x) + (3 - x) + (13 - x) + (7 + x) + (14 + x) + (x - 2) + 5$$

We can now form an equation, since the total number of people surveyed was 50, we have:

$$50 = x + (7 - x) + (3 - x) + (13 - x) + (7 + x) + (14 + x) + (x - 2) + 5$$

which gives:

$$50 = x + 47$$



We can now form an equation, since the total number of people surveyed was 50, we have:

$$50 = x + (7 - x) + (3 - x) + (13 - x) + (7 + x) + (14 + x) + (x - 2) + 5$$

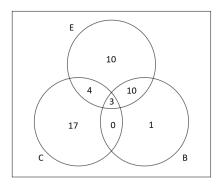
which gives:

$$50 = x + 47$$

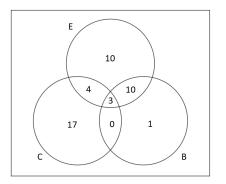
So 
$$x = 3$$



We can now update the diagram:



We can now update the diagram:



So 3 people had all three products and 17+10+1=28 had exactly one of the 3 products.

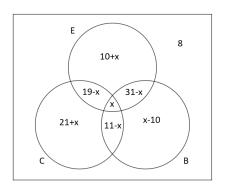
16 listopada 2022

- 100 people were asked what they had for breakfast this morning.
- 60 people had eggs
- 51 had cheese
- 32 had bacon
- 31 had bacon and eggs
- 19 had eggs and cheese
- 11 had bacon and cheese
- 8 had none of the three products.

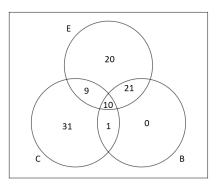
- 100 people were asked what they had for breakfast this morning.
- 60 people had eggs
- 51 had cheese
- 32 had bacon
- 31 had bacon and eggs
- 19 had eggs and cheese
- 11 had bacon and cheese
- 8 had none of the three products.

Find the number of people who had (i) all three products (ii) exactly one of the three for breakfast.

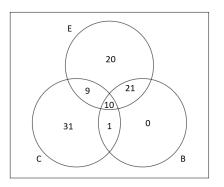
The diagram with x as the variable representing the number of people who had all three products:



We solve for x and find out the x = 10, so the diagram becomes:



We solve for x and find out the x = 10, so the diagram becomes:



10 people had all three products and 51 had exactly one of the 3 products.

If you have any questions, you can email me at T.J.Lechowski@gmail.com.